Designation: D4182 - 97 (Reapproved 2004)

Standard Practice for Evaluation of Laboratories Using ASTM Procedures in the Sampling and Analysis of Coal and Coke¹

This standard is issued under the fixed designation D4182; the number immediately following the designation indicates the year of original adoption or, in the case of revision, the year of last revision. A number in parentheses indicates the year of last reapproval. A superscript epsilon (ε) indicates an editorial change since the last revision or reapproval.

INTRODUCTION

Traditionally, coal testing facilities have been established to serve the specific interests or activities of one or more of the following:

- (1) Exploration and evaluation of coal fields.
- (2) Establishment of mining and coal preparation capabilities.
- (3) Coal quality evaluation: (a) to meet contractual obligations; (b) to determine compliance with municipal, state, and federal regulations; and (c) to generate documentation used to establish power rates or rate basis.
- (4) Confirmation of properties pertinent to coal processing and utilization, such as direct combustion or the production of coal-derived products (for example, metallurgical coke, carbons, liquids, and gas).
 - (5) Coal research pursuits.

1. Scope

1.1 This practice is limited to the evaluation of laboratories using ASTM procedures that are under the jurisdiction of Committee D05 on Coal and Coke. They may be used to evaluate a laboratory's capability to perform the functions for which it has been established. It is not the intention that this practice be used to evaluate capabilities beyond those specifically claimed by the laboratory.

2. Referenced Documents

2.1 ASTM Standards:²

D346 Practice for Collection and Preparation of Coke Samples for Laboratory Analysis

D409 Test Method for Grindability of Coal by the Hardgrove-Machine Method

D1989 Test Method for Gross Calorific Value of Coal and Coke by Microprocessor Controlled Isoperibol Calorimeters³

D2013 Practice for Preparing Coal Samples for Analysis

D2234/D2234M Practice for Collection of a Gross Sample of Coal

D2795 Test Methods for Analysis of Coal and Coke Ash³ D2961 Test Method for Single-Stage Total Moisture Less than 15 % in Coal Reduced to 2.36-mm (No. 8 Sieve) Topsize

D3173 Test Method for Moisture in the Analysis Sample of Coal and Coke

D3174 Test Method for Ash in the Analysis Sample of Coal and Coke from Coal

D3175 Test Method for Volatile Matter in the Analysis Sample of Coal and Coke

D3177 Test Methods for Total Sulfur in the Analysis Sample of Coal and Coke

D3178 Test Methods for Carbon and Hydrogen in the Analysis Sample of Coal and Coke ³

D3179 Test Methods for Nitrogen in the Analysis Sample of Coal and Coke³

D3286 Test Method for Gross Calorific Value of Coal and Coke by the Isoperibol Bomb Calorimeter³

D3302 Test Method for Total Moisture in Coal

D3682 Test Method for Major and Minor Elements in Combustion Residues from Coal Utilization Processes

D4239 Test Method for Sulfur in the Analysis Sample of Coal and Coke Using High-Temperature Tube Furnace Combustion

D4326 Test Method for Major and Minor Elements in Coal and Coke Ash By X-Ray Fluorescence

¹ This practice is under the jurisdiction of ASTM Committee D05 on Coal and Coke and is the direct responsibility of Subcommittee D05.30 on Quality Assurance. Current edition approved Oct. 1, 2004. Published October 2004. Originally approved 1982. Last previous edition approved in 1997 as D4182 – 97. DOI: 10.1520/D4182-97R04.

² For referenced ASTM standards, visit the ASTM website, www.astm.org, or contact ASTM Customer Service at service@astm.org. For *Annual Book of ASTM Standards* volume information, refer to the standard's Document Summary page on the ASTM website.

³ Withdrawn. The last approved version of this historical standard is referenced on www.astm.org

D4621 Guide for Quality Management in an Organization That Samples or Tests Coal and Coke

D5142 Test Methods for Proximate Analysis of the Analysis Sample of Coal and Coke by Instrumental Procedures

D5373 Test Methods for Instrumental Determination of Carbon, Hydrogen, and Nitrogen in Laboratory Samples of Coal and Coke

D5865 Test Method for Gross Calorific Value of Coal and Coke

E548 Guide for General Criteria Used for Evaluating Laboratory Competence³

E1187 Terminology Relating to Conformity Assessment³ E1267 Guide for ASTM Standard Specification Quality Statements³

E1323 Guide for Evaluating Laboratory Measurement Practices and the Statistical Analysis of the Resulting Data

3. Significance and Use

- 3.1 This practice provides guidelines to be followed by an individual or an accrediting body in evaluating a laboratory's capability to perform those functions only for which the laboratory claims competence. A laboratory for the purpose of this practice may be considered as any facility capable of carrying out one or more of the following functions relevant to coal or coke, or both:
 - 3.1.1 Sampling,
 - 3.1.2 Sample preparation,
 - 3.1.3 Chemical analysis, and
 - 3.1.4 Physical testing.

4. Functions

- 4.1 The laboratory personnel should be able to demonstrate a satisfactory knowledge of Practice D2234/D2234M for coal or Practice D346 for coke (or both), and the laboratory should have the capability to perform sampling in accordance with the appropriate practice.
- 4.2 The laboratory personnel should be able to demonstrate a satisfactory knowledge of Practice D2013 for coal or Practice D346 for coke (or both), and the laboratory should have the capability to prepare samples in accordance with the appropriate method or practice.
- 4.3 The laboratory personnel should be able to demonstrate a satisfactory knowledge of all testing and analysis procedures for which the laboratory claims capability, and the laboratory should have the capability to perform those tests and analyses. The laboratory should be able to confirm that the specified

equipment and reagents are available and that they are routinely used for those methods.

5. Guidelines for Selection of an Evaluator

5.1 The individual(s) selected to evaluate the competence of a laboratory to perform coal analyses by ASTM standards should be chosen primarily by experience. This evaluator should be familiar with the procedures required, as well as standard laboratory practices for quality assurance, and should have sufficient technical background to be able to comprehend the application of the appropriate procedures to the analysis of coal, coke, or coal ash. The competent evaluator should be able to communicate effectively, both orally and in writing, and should be familiar with the criteria against which the laboratory is to be evaluated.

6. Deviation from Standard Method

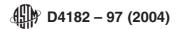
6.1 Documentation must be available to demonstrate that any procedures or practices that deviate from those specified in ASTM standard procedures must yield results equivalent to the appropriate ASTM standard procedures.

7. Checklist

- 7.1 To provide uniformity, the evaluator should review the laboratory with the aid of a worksheet or guideline. An example is provided in Appendix X2. Any worksheet or checklist used by the examiner should include at least those areas covered by Sections 1 through 7 of Appendix X2. Examples are not provided for all test methods that are under the jurisdiction of ASTM Committee D-5, nor is it the intention of ASTM Committee D-5 to provide checklists for all tests and analyses that are under its jurisdiction. The examples provided may be used as templates for checklists that can be used to evaluate tests not covered by the example checklist.
- 7.2 Comments made by the evaluator should be keyed to item numbers in the checklist and may be made on a separate sheet, on the margins, or on the reverse of the checklist.
- 7.3 The numbering of the notes to accompany the example checklist that are presented in Appendix X1 corresponds to that of the checklist. The notes describe most of the procedures that define a capable laboratory and may be used by a laboratory as a guide to establishing quality procedures and good laboratory practices.

8. Keywords

8.1 audits; calibration; certification; evaluation; laboratory; quality assurance; quality control; quality manual; quality system; traceability



APPENDIXES

(Nonmandatory Information)

X1. NOTES TO ACCOMPANY THE EXAMPLE CHECKLIST (Appendix X2)

X1.1 Quality Assurance Program

- X1.1.1 There should be a Quality Assurance (QA) Manual available that documents all of the components of the quality system (see Guide E548, Sections 3.1.11 and 6.2).
- X1.1.2 The QA Manual should be updated whenever any quality system provisions are changed. A section of the manual should make explicit the procedures to be followed for making the modifications and should specify who has the authority to make them.
- X1.1.3 A master document control list that defines the current revision status of all referenced documents, practices, procedures, and standards used in the laboratory should be maintained and made readily available throughout the laboratory.
- X1.1.4 The QA Manual should contain a summary of the QA program and
- X1.1.5 A written statement of management commitment to the QA program.
- X1.1.6 A QA Coordinator or Manager (sometimes assisted by a QA Committee) should be responsible for assuring that the QA program is in place and working. Generally, the Coordinator should report directly to the manager of the laboratory.
- X1.1.7 The laboratory should maintain an up-to-date list of all of the sampling, preparation, testing, and analysis procedures for which it claims competence.
- X1.1.8 The QA Manual should include or reference a written Standard Operating Procedure (SOP) for each procedure and test that is conducted by the laboratory (Note X1.1). Though ASTM standards should be referenced, if the laboratory deals with international customers, international standards may be referenced. If a procedure deviates from an established standard, data must be available to demonstrate that the modified procedure provides results that are equivalent to those obtained by using the standard. Simple reference to published standards, however, is generally inadequate; such reference needs to be supplemented by additional information pertaining to quality assurance and quality control activities that are frequently not covered in test procedure standards.
- Note X1.1—The terms "Standard Operating Procedure" and "SOP" are used in this document to designate any written procedure whether it applies to a specific test procedure or a procedure that is used in another aspect of the laboratory operation including quality elements. The laboratory may refer to such documents by a name other than Standard Operating Procedure.
- X1.1.9 Calibration is the set of operations that establish, under specified conditions, the relationship between values indicated by a measuring instrument, measuring system, or values represented by a material measure and the corresponding known values of a measurand (Guide E548).
- X1.1.9.1 Where appropriate, procedures employed for calibrating the equipment used should be defined in an SOP. It

- should include a value for an acceptable deviation and procedures for dealing with results that exceed the acceptable deviations.
- X1.1.9.2 A schedule should be maintained that designates when calibration is to be performed on each piece of equipment that requires it (see X1.1.11 following).
- X1.1.9.3 Procedures should be defined for establishing traceability of reference materials (RMs, Note X1.2), including in-house control samples (Guide D4621, Section 3.1.7 and Appendix X2), to certified reference materials (Note X1.3). See also Guide E548, Section 3.1.13 and Guide E1267, Sections 3.2.2 and 5.2.2 for discussions of traceability.
- NOTE X1.2—Reference material: a material or substance, one or more properties of which are sufficiently well established to be used for the calibration of an apparatus, the assessment of a measurement method, or for assigning values to a material (Terminology E1187).
- Note X1.3—Certified reference material: a reference material for which one or more property values are certified by a technically valid procedure accompanied by or traceable to a certificate or other documentation which is issued by a certifying body.
- X1.1.10 Procedures for dealing with instances of nonconformance when analyzing RMs or control samples should include the following issues:
- X1.1.10.1 The SOP should define statistically based criteria for recognizing nonconformance, including numerical limits that require action when exceeded (namely, "action limits," Guide D4621, Appendix X1). See also Guide E1323 for guidance on statistical analysis practices.
- X1.1.10.2 It should also define specific procedures to be followed to investigate the cause of nonconformance.
- X1.1.10.3 It should define procedures to correct the SOP or equipment.
- X1.1.10.4 A description of nonconformance occurrences and actions taken should be documented in a permanent manner
- X1.1.10.5 Procedures should be defined to validate that any modification does accomplish the objective and that the process is under control.
- X1.1.10.6 Specific procedures should be modified or instituted to prevent recurrence of the nonconformance.
- X1.1.10.7 Authority to make modifications of equipment or SOPs should rest with only one designated person (or, at most, only a few persons). This policy should be enforced to prevent casual tampering with or modification of equipment and procedures, especially when nonconforming results are detected. Authority to appoint deputies or substitutes should reside only with one individual.
- X1.1.11 There should be a calendar made up in advance that lists the routine QA activities that will be undertaken, such as recalibration, audits, equipment maintenance, and so forth.
- X1.1.12 There should be a written policy for continuous improvement.

- X1.1.13 As a part of this activity, there should be procedures for soliciting customer feedback and dealing with customer complaints.
- X1.1.14 If the laboratory is certified or registered by a recognized agency, documents attesting to same should be readily available.
- X1.1.15 Provisions should be in place to protect the confidentiality of data, including data residing on any computer to which unauthorized persons have access.
- X1.1.16 There should be a clearly stated policy that provides for notification of a customer whenever any reported result becomes suspect because of the detection of a problem in the laboratory.

X1.2 Staff

- X1.2.1 Information about the staff should be readily available to an evaluator. The QA Manual is an appropriate place for such information. The information should include (at minimum):
 - X1.2.1.1 An organization chart and
- X1.2.1.2 Descriptions of responsibilities, especially for quality assurance. Deputies should be specified for critical authorities.
- X1.2.2 Some judgment should be applied to evaluating whether there is adequate staff to handle the routine workload.
- X1.2.3 Documentation should be available to demonstrate that:
- X1.2.3.1 There is a formal training program in quality assurance and quality control methods and that this knowledge has been routinely refreshed.
- X1.2.3.2 There is a formal program to train the technical staff to carry out the procedures for which the laboratory claims competence and that there is an ongoing program for evaluating the staff competence.
- X1.2.4 Documentation should be available defining the technical capabilities of each staff member, including formal training that each has received and years of experience.

X1.3 Facilities

- X1.3.1 Facilities should be adequate to perform the activities that the laboratory claims as its capabilities, including the following areas:
- X1.3.1.1 Lighting should be adequate to see equipment and read instruments clearly.
- X1.3.1.2 Temperature and humidity should be controlled where it is required by a procedure.
 - X1.3.1.3 Space should be adequate.
- X1.3.1.4 Hoods should be available where fumes are emitted.
- X1.3.1.5 There should be adequate sinks and water fixtures and
 - X1.3.1.6 Electrical outlets.
- X1.3.2 The laboratory should be clean and orderly. Equipment should be maintained in a clean fashion.
- X1.3.3 Safety and health policies should be documented, and the documents should be readily available. Where appropriate, they should be posted. The evaluator should make an effort to ascertain that the staff is familiar with safety and health policies and that they practice them.

- X1.3.4 To be able to fulfill commitments should some facet of the facilities become inoperable, there should be provisions to use contractor services or other facilities to make analyses. Or, there should be well-defined provisions for bringing in qualified repair persons to provide immediate repairs to the facilities.
- X1.3.5 ASTM standards and other written procedures (SOPs) applicable to the laboratory's activities should be readily available to the staff.
- X1.3.6 Access to and use of facilities should be defined and controlled.

X1.4 Quality Control

- X1.4.1 Quality control (QC) procedures that cover at the least the following items should be established. There should be a document that summarizes the QC program.
 - X1.4.2 Test samples:
- X1.4.2.1 The test or analysis sample should be traceable to the submitter by a formal chain of custody from intake through the analysis or test procedures.
- X1.4.2.2 There should be a permanent log containing all important information about a sample.
- X1.4.2.3 Each sample should be a given a unique laboratory identifier which should appear on all subsamples and documents.
- X1.4.3 All data reported to the customer should be traceable to the initial receipt of the sample. The evaluator should select a few final reports at random and determine that sample and data traceability is adequate. All worksheets or similar documents should include the sample identifier. Personnel who carried out the activities should be identified on the documents to provide a source for information should a problem be suspected. Between any two documents reviewed, there should be no deviation of information identifying the sample or preceding test results.
- X1.4.4 Reference materials should be tested according to a specific schedule (see X1.1.9).
- X1.4.4.1 For all test calibrations, data (including operator's identification) should be maintained in a permanent log and kept current in statistical form or control chart form or both so that anyone can see immediately what the condition of standardization is for a given test.
- X1.4.4.2 Written policies should define at what point of nonconformance action needs to be taken to correct equipment or procedures to assure that a test procedure is in calibration (see previous Section X1.1.10 and Action Limits, Guide D4621).
- X1.4.5 Reference materials (RM) should be stable material of appropriate top size with an appropriate matrix and, when used as primary standards (see Guide D4621, Section 7), should be traceable to Certified Reference Materials (CRMs). It is desirable to compare results from a new sample with the old one before the new one is used as the standard. Permanent records should be maintained of such actions in the log book. See also X1.1.9 and X1.4.4.
 - X1.4.6 Proficiency test:
- X1.4.6.1 The laboratory should participate in at least one interlaboratory proficiency testing (PT) program, sometimes referred to as a "round robin" testing program. Permanent

records should be maintained of proficiency tests and other sample exchange or interlaboratory programs.

X1.4.6.2 There should be an SOP that defines how the participation in an interlaboratory proficiency testing program is conducted and administered.

X1.4.6.3 Reproducibility data from such programs which may indicate whether the laboratory produces accurate (unbiased) results should be maintained in a permanent file and summarized in statistical form or on control charts or both. Examine data for evidence of any persistent deviations from proficiency test averages that could indicate a bias. Breathing a sigh of relief that the laboratory's results are within some arbitrary range of the proficiency test mean value on a month-to-month basis is not a satisfactory use of proficiency test data.

X1.4.6.4 Written policies should define the statistically based level of nonconformance at which action needs to be taken to modify or recalibrate a procedure based on performance in the proficiency test program (see Section X1.1.10). Records of such actions should be documented. Responsibilities should be explicitly defined.

X1.4.7 Control samples:

X1.4.7.1 Internal control samples should be tested on a routine basis (see Guide D4621, Appendix X2). A control sample might be a RM, a sample that has a known composition traceable to a RM, a customer sample analyzed in replicate, or a fresh proficiency test sample. Control samples should be stable materials of appropriate top size with an appropriate matrix. Retesting a sample analyzed the previous day or shift is also recommended.

X1.4.7.2 The procedures for using a control sample should be specified in an SOP.

X1.4.7.3 Data from control samples should be preserved in a permanent log or file and summarized in statistical or control chart form. Data from replicate analyses of control samples (or customer samples) are used to define precision (repeatability) performance, and these measures should be routinely updated and readily available.

X1.4.7.4 Written policies should define statistically significant nonconformance levels requiring action to be taken to investigate the accuracy of a procedure (see Guide D4621, Appendix X1). Responsibility for reviewing control sample results should be explicitly specified, as should responsibility for taking appropriate corrective actions. Records of such actions should be documented.

X1.4.8 There should be a written policy that defines how long data should be retained. This policy should cover:

X1.4.8.1 Calibration and control data and

X1.4.8.2 Routine test data.

Generally, one year is considered adequate for routine test data, longer for calibration and control data.

X1.4.9 Calculations:

X1.4.9.1 For ease of reference and to facilitate auditing, a single document that shows all calculation procedures used for all tests should be included in the QA Manual. There should be a process to ensure that the procedures are rigidly followed. If calculations are performed on a computer, a printout should be available of the appropriate parts of the program or of the

results of a test program to demonstrate that the calculations are programmed correctly.

X1.4.9.2 Unless equipment sends data directly to a computer, there should be a specific worksheet used to record data for each test procedure.

X1.4.9.3 Some procedure should be used to ensure accurate data input to the worksheet or computer.

X1.4.10 Date review, validation, and retesting:

X1.4.10.1 All final data should be reviewed and validated before being transmitted to the customer. Often, the validity of data can be checked by assessing whether different parameters are consistent with each other. For instance, laboratories that analyze coal from one source can check whether specific energy (calorific value) calculated to a dry, ash-free basis is consistent with an average from earlier analyses. Determined specific energy should agree with SE calculated from elemental analyses.

X1.4.10.2 There should be one individual responsible for this validation activity, and that individual should also have the authority, if incorrect data are suspected, to institute retesting or to check calibrations.

X1.5 Audits

X1.5.1 Quality assurance and quality control activities should be formally audited or evaluated on a routine basis. There should be a document in the QA Manual that describes the audit policy.

X1.5.2 Internal:

X1.5.2.1 Internal audits should be conducted by personnel not directly involved with the activities. Internal audits can be carried out with this checklist.

X1.5.2.2 They should be carried out on a fairly frequent basis (for example, quarterly).

X1.5.3 Audits by external examiners can be conducted on a more long-term basis (for example, yearly).

X1.5.4 There should be a policy that provides for an annual review of the quality assurance program by the laboratory management. This is commonly done in conjunction with an audit. The policy should be written and should define specifically the procedures that management should follow to maximize the effectiveness of the review.

X1.5.5 A written procedure should define who is responsible for taking action when an audit identifies a problem. This procedure should also define who is responsible for assuring that the action is taken. There should be a specific "sign-off" process.

X1.5.6 Records should be permanently retained of the results of audits. Specific actions taken to correct deficiencies should be documented.

X1.6 Equipment and Supplies

X1.6.1 There should be a single file system documenting all critical supplies and equipment, including identification information (for example, inventory numbers, serial numbers), date of acquisition, source, date and condition when received, repair history, maintenance history, and so forth.

X1.6.2 Manuals for all pieces of equipment should be kept in a well-defined repository so that they are not lost.

X1.6.3 Critical parts and supplies should be inventoried, and an updated inventory list should be readily available.

X1.6.4 Provisions should be made to assure that the inventory list is used to reorder critical parts and supplies in time to keep the operation functional.

X1.6.5 To keep the laboratory operating if equipment breaks down, there should be provisions to use contractor services or facilities to perform tests or analyses. Alternatively, there should be provisions for repair persons to be called upon to provide immediate repairs.

X1.6.6 Maintenance:

X1.6.6.1 Scheduled maintenance should be listed on a calendar, performed in a timely fashion, and permanently documented when completed.

X1.6.6.2 A checklist of maintenance activities should be available near the equipment, and an additional document should be preserved in a central repository.

X1.6.7 A copy of calibration and check or control sample data should be kept near the equipment to which they apply. The status of calibration should be indicated on all equipment.

X1.6.8 A strictly enforced policy should prevent unauthorized tampering with or modification of equipment and procedures, especially when nonconformance is suspected. Modifications should be performed only after a well-defined statistically valid measure of nonconformance is detected, and modifications must be approved by only specified supervisory personnel, who must document the problem and their approval.

X1.6.9 There should be a written policy that describes the procedure for removing faulty equipment from service, for repairing or replacing it, and for recertifying repaired equipment.

X1.6.10 Balances:

X1.6.10.1 Balances should have sufficient sensitivity and accuracy to be appropriate for the activities in which they are used.

X1.6.10.2 Balance calibration should be checked routinely, and documents maintained of the results.

X1.7 Samples and Sample Preparation

X1.7.1 Staff familiarity:

X1.7.1.1 If the laboratory carries out sampling, it should be able to demonstrate that the staff engaged in sampling is adequately trained to accomplish the tasks according to ASTM methods or practices (for example, Practice D2234/D2234M).

X1.7.1.2 The staff should demonstrate the capability to prepare samples according to Practice D2013 (for coal) or Practice D346 (for coke) or both.

X1.7.2 Samples:

X1.7.2.1 Samples should be expeditiously handled.

X1.7.2.2 Labels should be applied in such a manner that they remain legible and cannot be inadvertently removed, switched, or misapplied.

X1.7.3 The sample preparation area should be:

X1.7.3.1 Clean and

X1.7.3.2 Draft free.

X1.7.3.3 If the climate warrants, temperature and humidity should be controlled to minimize inadvertent changes in moisture content. Under no circumstances should samples be prepared in direct sunlight or precipitation.

X1.7.4 Equipment:

X1.7.4.1 Equipment for size reduction and sample division should be appropriate for the task. Riffles should be tightly enclosed to prevent dust loss and have correct chute size (see Practice D2013).

X1.7.4.2 All sample material should be recovered from equipment such as riffles, crushers, and pulverizers to prevent creation of a biased sample.

X1.7.4.3 Size-reduction and sample division equipment should be thoroughly cleaned after each use, preferably by vacuuming (the use of an air blast to clean equipment is not recommended). Thorough cleaning is especially important where only small quantities of sample are being processed.

X1.7.5 Sample integrity should be preserved while samples are being processed or while they are awaiting processing. In particular, samples should be protected from temperature extremes, moisture changes, and oxidation.

X1.7.6 Air dry procedure:

X1.7.6.1 In some laboratories, when samples are known to be fairly consistent, it has become common practice to carry out air drying for a fixed time interval rather than by measuring the rate of weight loss. In those instances, data should be available to demonstrate that the time interval is appropriate for achieving stable moisture content with that coal.

X1.7.6.2 The air-drying oven temperature should be less than 104°F (40°C).

X1.7.6.3 The oven temperature should be monitored by some method independent of that used to control the temperature.

X1.7.6.4 There should be an adequate flow of air (1 to 4 volume exchanges per minute) across the samples.

X1.7.6.5 The air-drying pan should be noncorroding, and the coal depth in the pan should not exceed 1 in. (25 mm).

X1.7.7 Although not mandatory, it is highly desirable to conduct tests to assess the magnitude of any incidental moisture changes that might occur during routine sample preparation. The protocol for such tests is left to the individual laboratory. If tests are conducted, results should be documented and made accessible in an easily understood form.

X1.7.8 Tests should be performed to measure the magnitude of the variance attributable to routine sample preparation procedures (see Annexes in Practice D2013).

X1.7.9 Weights of samples at each stage of division must be in accord with Practice D2013.

X1.7.10 Particle sizes of crushed or pulverized samples should be checked on a routine basis to assure that samples meet the appropriate size criteria.

X1.7.11 Pulverized samples:

X1.7.11.1 Pulverized samples should be mixed on a mixing wheel (to improve mixing, some laboratories place a child's toy jack or "jack rock" in the container).

X1.7.11.2 Pulverized samples should be mixed and maintained in well-sealed bottles or other containers until analyzed. It is desirable to perform some tests to demonstrate that the container lids do seal well, thereby preventing moisture changes and oxidation. A convenient test is to determine, by weighing, if water evaporates when sealed in a typical container.

X1.7.11.3 Samples should not be unduly shaken or tapped after mixing to minimize subsequent size segregation.

X1.7.12 There should be a written policy for sample retention procedures. The routine execution of the policy should be demonstrable to the evaluator.

X1.7.13 The laboratory should be able to demonstrate that retained samples maintain their integrity for an appropriate period of time. All retained samples will deteriorate during storage, and this fact must be recognized. Plastic bags, in particular, are poor storage vehicles because they are permeable, allowing oxidation and moisture changes. Changes can be minimized by storing samples in well-sealed solid containers (see Section X1.7.11.2) or Mylar- or foil-lined bags.

X1.8 Moisture in the Analysis Sample

X1.8.1 The procedure should conform to Test Methods D2961, D3173, D3302, or D5142.

X1.8.2 The drying oven should have a minimum of free air space.

X1.8.3 Atmosphere:

X1.8.3.1 When requested by a customer, some laboratories use nitrogen as the atmosphere in the drying oven.

X1.8.3.2 The flow rate should renew the atmosphere at the rate of at least two times per minute.

X1.8.3.3 The atmosphere should be dried through a desiccant and reheated.

X1.8.4 Temperature:

X1.8.4.1 The temperature in the drying oven should be calibrated by a temperature-measuring device that is independent of that used routinely to monitor or control temperature. This calibration should be carried out on a fairly frequent basis (for example, weekly). Records should be maintained.

X1.8.4.2 The uniformity of temperature across the oven should be assessed.

X1.8.4.3 Every day (or while each batch of samples is being dried), the temperature should be monitored with a permanently installed thermometer or thermocouple and a record kept of the results. It is inadequate to rely solely on the temperature control device as a monitoring procedure.

X1.8.4.4 The temperature recovery rate for the oven should be determined.

X1.8.5 Samples should be handled expeditiously to minimize exposure to ambient air once they are removed from the sample container.

X1.8.6 Dried samples should be rapidly placed in a desiccator or desiccator cabinet for cooling.

X1.8.7 Some form of control sample should be analyzed on a routine basis to assure that the procedure provides accurate data (see Section X1.4.7 for further information on the use of control samples). Some laboratories analyze a control sample with each batch of customer samples. Data should be documented and summarized in statistical or control chart form or both.

X1.8.8 Results from interlaboratory proficiency tests (PT) of the procedure should be summarized statistically and available for inspection (see Section X1.4.6).

X1.8.9 Repeatability and reproducibility data achieved by the laboratory should be routinely updated and displayed in a statistically useful fashion and should fall within specifications defined in the appropriate ASTM standard.

X1.9 Ash in the Analysis Sample

X1.9.1 The procedure should conform to Test Methods D3174 or D5142.

X1.9.2 The air flow rate in the ashing furnace should change the atmosphere from 2 to 4 times per minute.

X1.9.3 The method used to increase the temperature in the ashing furnace should be consistent with the requirements of Test Method D3174 and should be consistent from test to test.

X1.9.4 Temperture:

X1.9.4.1 The temperature in the furnace should be calibrated routinely according to the procedure described in Section 6.1 of Test Method D3174. The temperature should be calibrated by a temperature-measuring device that is independent of that used routinely to monitor or control temperature. This calibration should be carried out on a fairly frequent basis (for example, weekly). Records should be maintained.

X1.9.4.2 Every day (or while each batch of samples is being burned) the temperature should be monitored with a permanently installed measuring device (for example, thermocouple) and a record kept of the results. It is inadequate to rely solely on the temperature control device as a monitoring procedure.

X1.9.5 Sample:

X1.9.5.1 Some laboratories remove the sample, stir it, and replace for final combustion. This procedure is useful for samples that are difficult to combust.

X1.9.5.2 All combusted samples should be checked for unburned carbon.

X1.9.5.3 Provisions should be in place for reburning the sample or discarding it when carbon is detected.

X1.9.6 Burned samples should be handled and cooled in a manner to minimize absorption of moisture from the atmosphere.

X1.9.7 Some form of control sample should be analyzed on a routine basis to assure that the procedure provides accurate data (see Section X1.4.7 for further information on the use of control samples). Some laboratories analyze a control sample with each batch of customer samples. Data should be documented and summarized in statistical or control chart form or both.

X1.9.8 Results from interlaboratory proficiency tests of the procedure should be summarized statistically and available for inspection (see Section X1.4.6).

X1.9.9 Repeatability and reproducibility data achieved by the laboratory should be routinely updated and displayed in a statistically useful fashion and should fall within specifications defined in the appropriate ASTM Standard.

X1.10 Volatile Matter in the Analysis Sample

X1.10.1 The procedure should conform to Test Methods D3175 or D5142. The modified method should be used where appropriate.

X1.10.2 Some laboratories use crucibles other than platinum as specified in Test Method D3175. The lids must fit tight enough to prevent access of air which could burn some of the fixed carbon. It is desirable to test this in an experimental program.

X1.10.3 Temperature:

X1.10.3.1 The temperature should be calibrated routinely by a temperature-measuring device that is independent of that used routinely to monitor or control. This is commonly accomplished with a thermocouple immersed in sand in a crucible. The calibration check should be carried out on a fairly frequent basis (for example, weekly). Records should be maintained.

X1.10.3.2 The temperature should be monitored every day (or more frequently) with a permanently installed thermocouple and a record kept of the results. It is inadequate to rely solely on the temperature control device as a monitoring procedure.

X1.10.4 Some form of control sample should be analyzed on a routine basis to assure that the procedure provides accurate data (see Section X1.4.7 for further information on the use of control samples). Data should be documented in statistical or control chart form or both.

X1.10.5 Results from interlaboratory proficiency tests of the procedure should be summarized statistically and available for inspection (see Section X1.4.6).

X1.10.6 Repeatability and reproducibility data achieved by the laboratory should be routinely updated and displayed in a statistically useful fashion and should fall within specifications defined in the appropriate ASTM standard.

X1.11 Sulfur in the Analysis Sample

X1.11.1 The procedure should conform to Test Methods D3177 or D4239.

X1.11.2 Reference materials (RMs, either primary or secondary) should be analyzed to assure that the procedure yields accurate results or to calibrate the instrument (Test Method D4239). Data from RMs should be available for inspection.

X1.11.3 For the instrumental method, there should be a policy in place for monitoring and replacing absorbents in the system.

X1.11.4 If blanks are run, data should be documented, and the record preserved.

X1.11.5 Some laboratories routinely replicate all analyses, a good practice.

X1.11.6 Some form of control sample should be analyzed on a routine basis to ensure that the procedure provides accurate data (see Section X1.4.7 for further information on the use of control samples).

X1.11.7 Results from interlaboratory proficiency tests of the procedure should be summarized statistically and available for inspection (see Section X1.4.6).

X1.11.8 Repeatability and reproducibility data achieved by the laboratory should be routinely updated and displayed in a statistically useful fashion and should fall within specifications defined in the appropriate ASTM standard.

X1.12 Carbon, Hydrogen, and Nitrogen in the Analysis Sample

X1.12.1 The procedure should conform to Test Methods D3178, D3179, or D5373.

X1.12.2 Temperature:

X1.12.2.1 The temperature in the combustion furnace should be calibrated routinely by a temperature-measuring device that is independent of that used routinely to monitor or control. This calibration should be carried out on a fairly frequent basis (for example, weekly). Results should be preserved in a permanently maintained document.

X1.12.2.2 The temperature should be monitored every day with a permanently installed thermocouple, and a record kept of the results. It is inadequate to rely solely on the temperature control device as a monitoring procedure.

X1.12.3 Reference materials (RMs, either primary or secondary) should be analyzed to assure that the procedure yields accurate results or to calibrate the instrument (Test Method D5373). Data from RMs should be available for inspection.

X1.12.4 There should be a policy in place for monitoring and replacing absorbents in the system.

X1.12.5 If blanks are run, data should be documented, and the record preserved.

X1.12.6 Some form of control sample should be analyzed on a routine basis to assure that the procedure provides accurate data (see Section X1.4.7 for further information on the use of control samples).

X1.12.7 Repeatability and reproducibility data achieved by the laboratory should be routinely updated and displayed in a statistically useful fashion and should fall within specifications defined in the appropriate ASTM standard. Results from interlaboratory proficiency tests of the procedure should be summarized statistically and available for inspection (see Section X1.4.6).

X1.13 Gross Calorific Value in the Analysis Sample

X1.13.1 The procedure should conform to Test Methods D1989, D2015, D3286, or D5865.

X1.13.2 This test should be run only by operators who have had adequate training and experience.

X1.13.3 Standardization:

X1.13.3.1 The calorimeter heat capacity should be checked once per month at a minimum (many laboratories check on a more frequent basis).

X1.13.3.2 The policy described under the section entitled" Standardization," "Restandardization," or "Heat Capacity Check" in the appropriate standard method should be followed to indicate when it is necessary to determine a new heat capacity value. If a different policy is used, it should meet at least the stringency of the procedure defined in the standard method.

X1.13.4 The calibration reference material should be certified for its calorific value by the issuing organization.

X1.13.5 There should be a policy in place that assures that a sufficient quantity of reference material is always available.

X1.13.6 If sooty deposits or unburned carbon are detected after the bomb is opened, the results should be discarded, and the sample should be reanalyzed.

X1.13.7 Acid correction:

X1.13.7.1 The titrant should be prepared from reagent grade chemicals and

X1.13.7.2 May be tested for strength by titrating against another standard solution.

X1.13.8 Firing medium:

X1.13.8.1 Optional forms of ignition media are permitted.

X1.13.8.2 Unless palladium or platinum wire is used, a correction should be made for the heat of combustion of the ignition medium.

X1.13.9 Net CV:

X1.13.9.1 Frequently, a value for the net calorific value is calculated by the laboratory. If so, the method should conform to the procedure specified in ASTM standards. If a different procedure is used, it should be described in the report.

X1.13.9.2 In some instances, the hydrogen content of the sample may be estimated for use in the net calorific value calculation. The procedure to do so should be described in the report.

X1.13.10 Bombs should be tested (inspected) on a routine basis by a qualified agency, and a record should be maintained of the results.

X1.13.11 If control samples are run on a routine basis, the data should be available for inspection.

X1.13.12 Results from interlaboratory proficiency tests of the procedure should be summarized statistically and available for inspection (see Section X1.4.6).

X1.13.13 Repeatability and reproducibility data achieved by the laboratory should be updated and displayed in a statistically useful fashion and should fall within specifications defined in the appropriate ASTM standard.

X1.14 Elements in Ash

X1.14.1 The procedure should conform to Test Methods D2795, D3682, or D4326.

X1.14.2 If the digestion procedure differs from that described in Test Methods D2795 or D3682, it should be demonstrated that it solubilizes all of the ash.

X1.14.3 Reference materials (RMs, either primary or secondary) should be analyzed routinely to assure that the procedure yields accurate results or to calibrate any instrument used.

X1.14.4 Data from RMs, summarized statistically, should be available for inspection.

X1.14.5 If control samples are run on a routine basis, the data should be summarized statistically and available for inspection.

X1.14.6 Results from interlaboratory proficiency tests of the procedure should be summarized statistically and available for inspection (see Section X1.4.6).

X1.14.7 Repeatability and reproducibility data achieved by the laboratory should be routinely updated and displayed in a statistically useful fashion and should fall within specifications defined in the appropriate ASTM standard.

X1.15 Fusibility of Ash

X1.15.1 The proportion of reducing gas should be between 20 and 80 % by volume of the atmosphere in the furnace.

X1.15.2 The flow rate of the atmosphere should be 1.3 to 1.5 furnace volumes per minute.

X1.15.3 The rate of temperature rise in the furnace should be $15 \pm 5^{\circ}$ F ($8 \pm 3^{\circ}$ C).

X1.15.4 The furnace temperature-measuring device should be checked at least once during each week of operation with gold and nickel wire. Results should be maintained in a log.

X1.15.5 If control samples are run on a routine basis, the data should be available for inspection.

X1.15.6 Results from interlaboratory proficiency tests of the procedure should be summarized statistically and available for inspection (see Section X1.4.6).

X1.15.7 Repeatability and reproducibility data achieved by the laboratory should be routinely updated and displayed in a statistically useful fashion and should fall within specifications defined in the appropriate ASTM standard.

X1.16 Grindability by the Hardgrove Method

X1.16.1 Equipment:

X1.16.1.1 Equipment must be appropriate, clean, and in working condition.

X1.16.1.2 Screens used in the grindability test should be dedicated to that use only.

X1.16.2 Calibration:

X1.16.2.1 Test Method D409 requires calibration whenever equipment is new, modified, repaired, or suspected of being defective. Reference materials (RMs) used in calibration should be less than 18 months old.

X1.16.2.2 It is good practice to check the calibration periodically with one or more RMs.

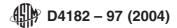
X1.16.3 The sample must be air dried strictly in accord with procedures specified in Practice D2013. Overdrying or underdrying will produce inaccurate results.

X1.16.4 Because HGI can vary with the moisture content of some coals, it is good practice to determine and report the moisture content of the sample as it is run in the Hardgrove apparatus.

X1.16.5 If control samples are run on a routine basis, the data should be summarized statistically and available for inspection.

X1.16.6 Results from interlaboratory proficiency tests of the procedure should be summarized statistically and available for inspection (see Section X1.4.6).

X1.16.7 Repeatability and reproducibility data achieved by the laboratory should be routinely updated and displayed in a statistically useful fashion and should fall within specifications defined in the appropriate ASTM standard.



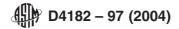
X2. CHECKLIST FOR EVALUATING A COAL/COKE ANALYSIS LABORATORY

X2.1 Fig. X2.1 is a checklist for evaluating a coal/coke analysis laboratory.

CHECKLIST FOR EVALUATING A COAL/COKE ANALYSIS LABORATORY

Evaluator		Date
Laboratory Identification		
Address		
Contact	Phone	
X1.1 QUALITY ASSURANCE (QA)		
X1.1.1 QA manual current	X1.1.2 Provisions for modifying	X1.1.3 Document control list
X1.1.4 Written QA policy	X1.1.5 Managment com	nmitted to QA
X1.1.6 Quality coordinator/committee		
X1.1.7 List of competencies claimed	X1.1.8 Stand. Operat. Procs. (Stand.)	OPs) written
X1.1.9 Calibration: X1.1.9.1 SOPs	X1.1.9.2 Schedule available	X1.1.9.3 Ref. mater. traceable
X1.1.10 Dealing with nonconformance dur	ring calibration or tests with control samples:	
X1.1.10.1 Statistical criteria		
X1.1.10.2 Identify causes	X1.1.10.3 Policy to correct	
X1.1.10.4 Documented	X1.1.10.5 Assure conforming now	X1.1.10.6 Recurrence prevented
X1.1.10.7 Authority to modify equipment	SOPs limited to:	
X1.1.11 Calendar for routine QA activities	s	
X1.1.12 Continuous improvement policy	X1.1.13 Customer input policy	
X1.1.14 Certified/registered by		
X1.1.15 Confidentiality protected	X1.1.16 Policy to noti	fy Customers of errors
X1.2 STAFF		
X1.2.1 Staff information:		
X1.2.1.1 Organization chart	X1.2.1.2 Responsibilities defined	
X1.2.2 No. Supervisors	No. Analysts	Adequate for volume
X1.2.3 Documentation:		
X1.2.3.1 QA training program/refreshers_	X1.2.3.2 Formal technical	training/testing
X1.2.4 Staff qualifications/training docume	nted	Yrs. experience
X1.3 FACILITIES (THE ENVIRONMI	ENT)	
X1.3.1 Adequate: X1.3.1.1 Light	X1.3.1.2 Temp./humid	X1.3.1.3 Space
X1.3.1.4 Hoods	X1.3.1.5 Sinks	X1.3.1.6 Electrical outlets
X1.3.2 Housekeeping		
X1.3.3 Safety/health policies written and	followed	
X1.3.4 Alternatives if facilities temporaril	y unusable	
X1.3.5 ASTM standards available	X1.3.6 Lab acce	ess limited

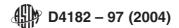
FIG. X2.1 Checklist for Evaluating a Coal/Coke Analysis Laboratory



X1.4 QUALITY CONTROL

X1.4.2 Test samples: X1.4.2 Traceable		
X1.4.3 Data traceable		
X1.4.4 Calabrations: X1.4.4.1 Log Stat		
X1.4.5 RMs are appropriate		
X1.4.6 Proficiency test: X1.4.6.1 With		
X1.4.6.3 File Stat. Charts		
X1.4.7 Control samples: X1.4.7.1 Types		
X1.4.8 Data maintained how long: X1.4.8.1 QC/QA		
X1.4.9 Calculations: X1.4.9.1 documented		
X1.4.10 Data review, validation, retesting:	ZII. 11.7.2 Trocodic Workshoots	
X1.4.10.1 Written procedures defined/followed		
X1.4.10.2 Authority/responsibility defined		
X1.5 AUDITS		
X1.5.1 Audit policy: X1.5.1.1 Defined	X1.5.1.2 SOI	P
X1.5.2 Internal: X1.5.2.1 Who	X1.5.2.2 Freq	
X1.5.3 External: X1.5.3.1 Who	X1.5.3.2 Freq	
X1.5.4 Annual management review		
X1.5.5 Action policy/authority written	X1.5.6 Documen	t available
X1.6 EQUIPMENT AND SUPPLIES		
X1.6.1 List available	X1.6.2 Manuals ne	earby
X1.6.3 Inventory record	X1.6.4 Reorder pr	rovisions
X1.6.5 Alternatives if equipment unusable		
- *		
X1.6.6 Maintenance: X1.6.6.1 Schedule	X1.6.6.2 Records_	
X1.6.6 Maintenance: X1.6.6.1 ScheduleX1.6.7 Calibration/check data kept with equipment		
X1.6.7 Calibration/check data kept with equipment		

FIG. X2.1 (continued)

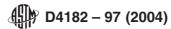


X1.7 SAMPLES AND SAMPLE PREPARATION

X1.7.1 Staff familiar with: X1.7.1.1 Sampling proceed	dures	X1.7.1.2 Preparation proc	edures
X1.7.2 Samples: X1.7.2.1 Expeditiously handled		X1.7.2.2 Well labeled	····
X1.7.3 Prep. area: X1.7.3.1 Clean	X1.7.3.2 Draft-free	X1.7.3.3 Temp./hu	m. controlled
X1.7.4 Equipment: X1.7.4.1 Appropriate	X1.7.4.2 Emptied_	X1.7.4.	3 Clean
X1.7.5 Sample integrity maintained			
X1.7.6 Air dry procedure X1.7.6.1 If timed, data indi	icate appropriateness		
X1.7.6.2 Oven temp. <104°F (40°C)	X1.7.6.3 Monitored how/	freq	
X1.7.6.4 Air exchange 1–4 vol./min	X1.7.6.5 Pan/coal	depth (<1 in./25mm)	
X1.7.7 Test for inadvertent drying conducted			
X1.7.8 Variance of division data			
X1.7.9 Weight appropriate: 4 m (2 or 4 kg)	8 m (0.5 or 1 kg	()) m (50 g)
X1.7.10 Size checked from: 4 m/8 m mills		60 m Pulverizer	
X1.7.11 Pulv. samples: X1.7.11.1 Mixed on wheel_	X1.7.11.2 Sealed	i well X1.7.	11.3 Not shaken
X1.7.12 Sample retain policy			
X1.7.13 Sample retains adequately sealed/protected_			v i a
0 MOJETURE ANALYSIS			
8. MOISTURE ANALYSIS			
X1.8.1 Method(s) employed			
X1.8.2 Oven type/free space			V1024 Debected
X1.8.3 Atmosphere: X1.8.3.1 Air N2 X1.	•		
X1.8.4 Temp: X1.8.4.1 Calibrated how/freq.			
X1.8.4.3 Monitored how/freq.			
X1.8.5 Handled rapidly			
X1.8.7 Control sample freq./results			
X1.8.9 Repeatability		Reproducibility	
X1.9 ASH ANALYSIS			
X1.9.1 Method(s)	X1.9.2 Air e	xchange 2-4 vol/min/min_	
X1.9.3 Temp.: to 450–500°C in 1 hr	700–7	50°C in 2 hrs	
X1.9.4 Temp.: X1.9.4.1 Calibrated how/freq			
X1.9.4.2 Monitored how/freq.			

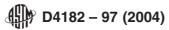
Note: 1: PT — Proficiency Test

FIG. X2.1 (continued)



X1.9.5 Sample: X1.9.5.1 Stirred	X1.9.5.2 Check for Carbon X1.9.5.3 Rebur	rned/discarded
X1.9.6 Handled rapidly	Cooled how	
X1.9.7 Control sample freq./results	X1.9.8 PT results	
X1.9.9 Repeatability	Reproducibility	
X1.10 VOLATILE MATTER ANALYSI	IS	
X1.10.1 Procedure	X1.10.2 Crucible type	
X1.10.3 Temp.: X1.10.3.1 Calibrated how	//freq	
X1.10.3.2 Monitored how/freq		
	X1.10.5 PT results_	
X1.10.6 Repeatability	Reproducibility	
X1.11 SULFER ANALYSIS		
X1.11.1 Method(s)		
X1.11.4 Blanks run	X1.11.5 Samples duplicated	****
X1.11.6 Control sample freq./results	X1.11.7 PT results	
X1.11.8 Repeatability	Reproducibility	
X1.12 C/H/N ANALYSIS		
X1.12.1 Method(s)		
X1.12.2 Temp.: X1.12.2.1 Calibrated	X1.12.2.2 Monitored	***************************************
X1.12.3 RMs used/freq		
	Samples duplicated	
X1.12.6 Control sample freq/data		
X1.12.7 Precision: Repeat	tability Reproducibility	Proficiency test
Carbon		
Hydrogen		
Nitrogen		
X1.13 GROSS CALORIFIC VALUE		
X1.13.1 Method(s)		***************************************
X1.13.2 Operator experience		

FIG. X2.1 (continued)



X1.13.3 Standardization check: X1.13.3.1 Frequency	X1.13.3.2 Procedure	
X1.13.4 Calibration sample	X1.13.5 Inventory policy	
X1.13.6 Checked for unburned carbon		
X1.13.7 Acid correction X1.13.7.1 Titrant	N= Finish	
X1.13.7.2 Titrant standardized		
	X1.13.8.2 Correction made	
X1.13.9 Net CV: X1.13.9.1 Formula		
X1.13.9.2 Hydrogen estimated		
	X1.13.10.1 Maintenance record available	
X1.13.11 Control sample freq./results	X1.13.12 PT results	
X1.13.13 Repeatability	Reproducibility	
X1.14 ASH ELEMENTS		
X1.14.1 Method(s)		
X1.14.2 Digestion procedure		
X1.14.3 Calibrate how/freq	X1.14.4 RMs	
X1.14.5 Control samples: X1.14.5.1 Type	X1.14.5.2 Freq	
X1.14.6 Proficiency test results		
X1.14.7 Repeatability		
Reproducibility		
X1.15 ASH FUSION		
X1.15.1 Reducing gas 20–80 vol %	X1.15.2 Flow 1.3–1.5 exchange/min	
	X1.15.4 Temp. check freq.	
X1.15.5 Control sample freq./results	X1.15.6 PT results	
X1.15.7 Repeatability	Reproducibility	
X1.16 GRINDABILITY		
X1.16.1 Equipment: X1.16.1.1 Appropriate	X1.16.1.2 Dedicated screens	
X1.16.2 Calibration: X1.16.2.1 RM source/date	X1.16.2.2 Frequency	
X1.16.3 Air drying appropriate	X1.16.4 Moisture reported	
X1.16.5 Control sample freq./results	X1.16.6 PT results	
X1.16.7 Repeatability	Reproducibility	

FIG. X2.1 (continued)

ASTM International takes no position respecting the validity of any patent rights asserted in connection with any item mentioned in this standard. Users of this standard are expressly advised that determination of the validity of any such patent rights, and the risk of infringement of such rights, are entirely their own responsibility.

This standard is subject to revision at any time by the responsible technical committee and must be reviewed every five years and if not revised, either reapproved or withdrawn. Your comments are invited either for revision of this standard or for additional standards and should be addressed to ASTM International Headquarters. Your comments will receive careful consideration at a meeting of the responsible technical committee, which you may attend. If you feel that your comments have not received a fair hearing you should make your views known to the ASTM Committee on Standards, at the address shown below.

This standard is copyrighted by ASTM International, 100 Barr Harbor Drive, PO Box C700, West Conshohocken, PA 19428-2959, United States. Individual reprints (single or multiple copies) of this standard may be obtained by contacting ASTM at the above address or at 610-832-9585 (phone), 610-832-9555 (fax), or service@astm.org (e-mail); or through the ASTM website (www.astm.org). Permission rights to photocopy the standard may also be secured from the ASTM website (www.astm.org/COPYRIGHT/).